




## Garden 500 Log Store



Please note that our standard log store is for our Garden Fireplace 500 (small model). This log store comes in two sections with a top part.

- 685mm width
- 615mm height
- 440mm depth

This is also available for the Hale Outdoor Kitchen. However, for the Hale, this is provided in a quantity of 3. The two sections are added to with a third section on each, then the top part is placed at the bottom of each, as the Hale comes with its own granite top.

## PRODUCT DESCRIPTION

### Garden 500 Log Store

## See how the Garden Fireplace looks like in your garden before you buy!

Simply point and see – it's as simple as that with our new AR Outdoor Fireplace Designer. You can see what our best selling Garden Fireplace looks like in your outdoor area to allow you use your imagination when designing your garden.



[Garden Fireplace Download brochure](#)



[Garden Fireplace 500 installation instructions](#)





[Download](#)



[Garden Fireplace 950 installation instructions](#)

[Download](#)



<div><div><div>Garden Fireplace 1200 installation instructions</div><div><a href="#">Download</a></div></div></div>	<div><div><div>Garden Fireplace (small) drawing</div><div><a href="#">Download</a></div></div></div>	<div><div><div>Garden Fireplace (medium) drawing</div><div><a href="#">Download</a></div></div></div>
<div><div><div>Garden Fireplace (large) drawing</div><div><a href="#">Download</a></div></div></div>		